New Features of Electron Phase Space Holes Observed by the THEMIS Mission

L. Andersson,¹ R. E. Ergun,^{1,2} J. Tao,^{1,2} A. Roux,³ O. LeContel,³ V. Angelopoulos,⁴ J. Bonnell,⁵ J. P. McFadden,⁵

D. E. Larson,⁵ S. Eriksson,¹ T. Johansson,¹ C. M. Cully,⁶ D. L. Newman,⁷ M. V. Goldman,⁷

K.-H. Glassmeier,⁸ and W. Baumjohann⁹

¹Laboratory for Atmospheric and Space Physics, University of Colorado, Boulder, Colorado 80309, USA

²Department of Astrophysical and Planetary Sciences, University of Colorado, Boulder, Colorado 80309, USA

³Centre d'étude des Environnements Terrestre et Planétaires, Velizy, France

⁴Institute of Geophysics and Planetary Physics, University of California, Los Angeles, California 90055, USA

⁵Space Sciences Laboratory, University of California, Berkeley, California, 94720, USA

⁶Swedish Institute of Space Physics, Uppsala, Sweden

⁷Center for Integrated Plasma Studies, University of Colorado, Boulder, Colorado 80309, USA

⁸TUBS, Braunschweig, D-38106, Germany

⁹Space Research Institute, Austrian Academy of Sciences, A-8042 Graz, Austria

(Received 17 March 2009; published 5 June 2009; corrected 23 July 2009)

Observations of electron phase-space holes (EHs) in Earth's plasma sheet by the THEMIS satellites include the first detection of a magnetic perturbation (δB_{\parallel}) parallel to the ambient magnetic field (B_0) . EHs with a detectable δB_{\parallel} have several distinguishing features including large electric field amplitudes, a magnetic perturbation perpendicular to B_0 , high speeds (~0.3c) along B_0 , and sizes along B_0 of tens of Debye lengths. These EHs have a significant center potential ($\Phi \sim k_B T_e/e$), suggesting strongly nonlinear behavior nearby such as double layers or magnetic reconnection.

DOI: 10.1103/PhysRevLett.102.225004

PACS numbers: 94.05.Fg, 52.35.Sb, 94.30.cp, 94.30.ct

Electron phase-space holes (EHs) [1–3] are ubiquitous in space plasmas. Observations have been made in the plasma sheet [4], auroral zone [5–7], magnetosheath [8], magnetopause [9], bow shock transition region [10], and solar wind [11]. EHs can be described as BGK [12] structures [3,13] or modeled by small potential expansion [1,14]. Theoretical treatments on generation concentrate on the electron two-stream instability [15,16] and Bunemann instability [17]. Most importantly, EHs are associated with processes such as double layers [18–20] and magnetic reconnection [17,21,22] making EHs a reliable indicator of strongly nonlinear behavior in plasmas.

The observational characteristics of EHs have been reported in a number of articles [7,8,23]. They are detected as bipolar electric field signals (δE_{\parallel}) parallel to B_0 [4–6]. The parallel scale sizes (L_{\parallel} , defined here as the distance between peaks in δE_{\parallel}) are most often several electron Debye lengths (λ_D) and the speeds ($v_{\rm EH}$) are near to, but often less than, the electron thermal speed (v_e). The perpendicular scale sizes (L_{\perp}) are comparable to L_{\parallel} in the low-altitude auroral region [23], whereas it has been reported that $L_{\perp} \gg L_{\parallel}$ in most other space environments [7,8]. EHs are most often weak ($e\Phi_0/k_BT_e \ll 1$, where Φ_0 is the electron temperature). THEMIS observations largely support these earlier results.

Space-based measurements record a profile in time, so the derivation of Φ and L_{\parallel} depends on the speed of the EH. The statistical characteristics described above relate to "slow-moving" EHs. By "slow-moving", we mean that the speeds of the EHs are derived from the time delay between the signals of two spatially separated electric field probes [7,23]. Most instruments are limited to measuring $v_{\rm EH} < \sim 1000$ km/s with this technique.

In this article, we present the first 3D observations of magnetic field perturbations caused by EHs including the detection of a δB_{\parallel} signal. We show that the perpendicular magnetic perturbation (δB_{\perp}) is primarily caused by the motion of a quasielectrostatic EH. In other words, δB_{\perp} is consistent with the Lorentz transformation of δE_{\perp} [5,23]. If EHs are quasielectrostatic in their rest frame (see later discussion on the "rest" frame), δB_{\perp} and δE_{\perp} can be used to accurately determine their speed, particularly if they are "fast-moving" (>1000 km/s) and, subsequently, accurately derive Φ and L_{\parallel} . We also show that EHs with a detectable δB_{\parallel} have quite different characteristics than reported by earlier observations. They have large electric field amplitudes, $\delta E \sim O(100 \text{ mV/m})$, high speeds $(v_{\rm EH} > v_e)$, large parallel sizes $(L_{\parallel} > 10\lambda_D)$, moderate to strong center potentials ($e\Phi/k_BT_e \sim 0.5$), and elongated shapes $(L_{\parallel} > L_{\perp})$. We suggest that δB_{\parallel} arises from the $\delta E \times B_0$ electron motion in the EH and that $\delta B_{\parallel} \propto \Phi$. These observations have a number of similarities to laboratory observations of elongated, high-speed holes associated with magnetic reconnection [22].

The observations are from the THEMIS mission [24], which has five identical satellites in highly eccentric orbits at low inclination with apogees that range from $10R_E$ to

 $30R_E$. The satellites carry electron and ion analyzers [25], a three-axis electric field instrument (dc—8 kHz) [26], a dc magnetometer [27], and a search coil magnetometer [28].

Figure 1 presents five minutes of observations from THEMIS Probe A at $\sim 10R_E$ from Earth's center. The top panel [Fig. 1(a)] displays a spectrogram of the electron differential energy flux as a function of energy (vertical axis) and time (horizontal axis). The energy flux is calculated from a set of two-dimensional, energy-angle measurements averaged over a satellite spin period (~ 3 s) [25]. Data from two detectors are combined. The lower-energy electrons ($\sim 10 \text{ eV}$ to $\sim 30 \text{ keV}$) are measured by an electrostatic analyzer whereas the higher-energy electrons are detected by a solid state telescope. The lowest-energy electron fluxes (< 25 eV) are spacecraft photoelectrons. The black trace overlying the spectrogram is T_e in eV based on the electrostatic analyzer data.

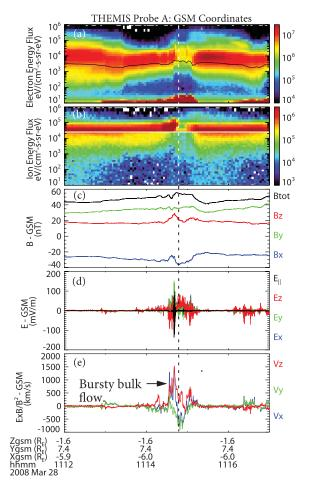


FIG. 1 (color). (a) Electron differential energy flux as a function of energy (vertical axis) and time (horizontal axis). The black trace is T_e . (b) Ion differential energy flux. (c) Magnetic field in GSM coordinates at 128 samples/s. The black trace is $|B_0|$. (d) E_0 in GSM coordinates at 128 samples/s. The black trace is $E_{0\parallel}$. (e) $\delta E \times B_0 / |B_0|^2$ low-pass filtered to 1 Hz in GSM coordinates. The vertical dashed line marks the period of the EHs in Fig. 2.

Figure 1(b) displays the differential energy flux of ions in the same format. A small gap in energy coverage is seen in the plot as white space. Figure 1(c) plots the dc-50 Hz magnetic field (B_0) at 128 samples/s in geocentric solar magnetospheric (GSM) coordinates. The absolute accuracy is better than 1 nT [27]. The color represents direction: blue is towards the Sun, red is near Earth's magnetic north, and green completes the set. The black trace in Fig. 1(c) is $|B_0|$.

The dc-50 Hz electric field $[E_0, \text{Fig. 1(d)}]$ is measured by three orthogonal, dipole antennas [26]. The black trace in Fig. 1(d) represents the parallel electric field, $E_{0\parallel}$. The antennas in the spin plane of the spacecraft, mostly covering the GSM x and y directions, have ~40 m and ~50 m physical lengths and are accurate to approximately $\pm 2 \text{ mV/m}$, depending on plasma conditions. The spinaxis dipole, predominantly the GSM z direction, is ~7 m and is accurate to $\pm 20 \text{ mV/m}$.

Figure 1(e) plots the quantity $E_0 \times B_0/|B_0|^2$ low-pass filtered to 1 Hz representing the flow perpendicular to B_0 . The *x*-component of the flow (towards Earth; blue trace) rises to over 1000 km/s at ~11:14.5 UT indicating a bursty bulk flow event [29]. Such events are associated with magnetic reconnection occurring anti-Earthward of the spacecraft's position. During the bursty bulk flow event, the electron and ion energies increase [Figs. 1(a) and 1(b)] and E_0 and B_0 display strong variations [Figs. 1(c) and 1(d)].

Figure 2 presents 0.2 seconds of high-time resolution δE and δB signals (filtered from ~5 Hz to ~3.3 kHz; 8192 samples/s) during the time marked with a vertical dashed line in Fig. 1. The signals are in a magnetic coordinate system such that δE_{\parallel} is parallel to B_0 , δE_X (accurate to $\pm 2 \text{ mV/m}$) is the perpendicular component measured only by the spin-plane booms, and δE_Y (accurate to $\pm 20 \text{ mV/m}$) completes the vector. The ac magnetic field signals are in the same coordinate system.

The δE_{\parallel} signal [Fig. 2(a)] shows a series of bipolar structures, a defining signature of EHs [4–6]. All of the EHs have a positive then negative polarity indicating that they are traveling in the same direction and, consequently, are likely to come from the same source. The perpendicular electric field signals [Figs. 2(c) and 2(e)] have a corresponding unipolar perturbation, again, typical of EHs. Some of the EHs are such that δE_X or δE_Y are greater than δE_{\parallel} , a sufficient but not necessary condition for $L_{\parallel} \ge$ L_{\perp} (since the spacecraft may pass through the center of the EH rather than the edge, a small perpendicular signal does not, by itself, reveal the relation between L_{\parallel} and L_{\perp}). Almost all of the EHs have a corresponding positive unipolar perturbation in δB_{\parallel} [Fig. 2(b)].

The perpendicular δE and δB signals [Figs. 2(c)–2(f)] are arranged in orthogonal pairs [δE_X , Fig. 2(c), is orthogonal to δB_Y , Fig. 2(d), etc.]. δE_X and δB_Y are well correlated and δE_Y and δB_X have a negative correlation,

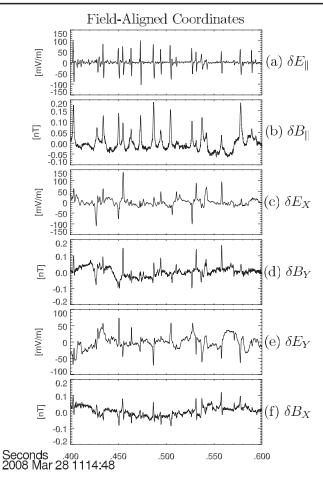


FIG. 2. (a) δE_{\parallel} (5 Hz–3.3 kHz) at 8192 samples/s during the period marked on Fig. 1. (b) δB_{\parallel} (5 Hz–3.3 kHz) at 8192 samples/s. (c) δE_X is from the long wire antennas and accurate to ± 2 mV/m. (d) δB_Y is orthogonal to δE_X . One can see that δE_X and δB_Y signals of EHs are well correlated. (e) δE_Y (± 20 mV/m) is derived from a combination of all electric field dipole antennas including the short (7 m) dipole along the spacecraft spin axis [26]. (f) δB_X .

albeit somewhat weaker. These δE and δB signals are consistent with a Lorentz transformation of a moving quasielectrostatic structure ([30], changed to SI units):

$$\boldsymbol{B}' = \gamma (\boldsymbol{B} - \boldsymbol{v} \times \boldsymbol{E}/c^2) - \frac{\gamma^2}{1+\gamma} \frac{\boldsymbol{v}(\boldsymbol{v} \cdot \boldsymbol{B})}{c^2}.$$
 (1)

In their rest frame, the perpendicular $\delta B'$ signals nearly vanish. With $v_{\rm EH}$ parallel to B_0 , the perpendicular components in Eq. (1) reduce to

$$\delta B_Y = \frac{v_{\rm EH}}{c^2} \delta E_X, \qquad \delta B_X = -\frac{v_{\rm EH}}{c^2} \delta E_Y. \tag{2}$$

Most importantly, the data indicate that a quasielectrostatic frame exists. In other words, there is a frame in which the perpendicular $\delta B'$ signals nearly vanish (are minimum). The velocity of this frame, and presumably that of the EH,




FIG. 3. (a) A histogram of the velocity of 67 EHs observed during a ~16 s wave burst period (11:14:41 UT to 11:14:57 UT on March 28, 2008). The velocity was derived as $c^2 \delta B_Y / \delta E_X$. We note that one event has a derived speed greater than *c* which is either due to the uncertainty in δB_Y and δE_X or a strong electromagnetic (δB_r) contribution. (b) A histogram of the parallel size of the EHs. L_{\parallel} is the distance between the negative and positive peaks in δE_{\parallel} assuming the EH is traveling at the derived velocity. (c) A histogram of the potential of the EHs derived from the δE_{\parallel} signal. The spacecraft may not have passed through the center of the EH, so Φ represents a lower bound.

can be derived from δE_X and δB_Y , the more accurate of the orthogonal pairs.

Figure 3(a) displays the derived velocity $(c^2 \delta B_Y / \delta E_X)$ of 67 EHs detected in a ~16 s "wave burst" period (11:14:41 UT to 11:14:57 UT on March 28, 2008) of high-time resolution (8192 samples/s) waveform that includes the data in Fig. 2 (see Refs. [24,26] for discussion on wave burst data collection). The mean velocity of the EHs is $\sim 1 \times 10^8$ m/s. This high speed implies that these EHs are traveling faster than the thermal velocity ($v_e \sim 4 \times$ 10^7 m/s). Using the derived velocity, the size of the EHs along B_0 is displayed in Fig. 3(b). L_{\parallel} is roughly 30 λ_D , where $\lambda_D \sim 3.0$ km (derived from a 3 s average electron distribution). The mean value of Φ [Fig. 3(c)] is ~3 keV. Within uncertainties, $T_e \sim 8 \text{ keV}$ (parallel to **B**₀). We cannot determine the radial offset of the measurements (distance perpendicular to B_0 from the center of the EH), so Φ represents a lower bound. These EH observations have moderate potentials $(e\Phi/k_BT_e \sim 0.5)$ and are unusual in that $v_{\rm EH} > v_e$, and L_{\parallel} is tens of λ_D . Similar results were reported from laboratory experiments on magnetic reconnection [22].

The presence of the δB_{\parallel} signal supports the above conclusions. This signal can be explained from the electron $\delta E \times B_0$ currents generated by the perpendicular electric field signal. In the spacecraft frame, the duration of the EHs (~1.2 ms) is about 2 times the electron gyro-period (~0.66 ms), so an electron drift can be established whereas the ion motion is negligible. The resulting perpendicular current loop is around the center of the EH with $J_{\phi} \cong$ $-en_e \delta E_r/|B_0|$. Here, δE_r represents the radial perpendicular electric field perturbation, and n_e is the ambient electron density. This current will generate a magnetic field in the same direction as B_0 in the center of the EH; hence, δB_{\parallel} is always positive. The amplitude of δB_{\parallel} depends on δE_r and the shape of the EH.

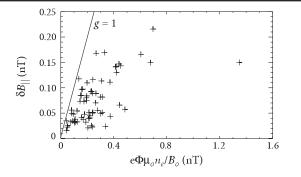


FIG. 4. The maximum value of δB_{\parallel} versus $e\Phi\mu_0 n_e/B_0$ for the 67 EH measured in a 16 s burst period. There is no correction for radial offset, so both δB_{\parallel} versus Φ represent lower bounds. δB_{\parallel} and Φ do not have the same behavior as a function of radial offset, so the data exhibit significant scatter.

By modeling the hole as cylindrically symmetric with a Gaussian shape:

$$\Phi(r,z) = \Phi_0 e^{-r^2/2L_\perp^2} e^{-z^2/2L_\parallel^2},$$
(3)

 δB_{\parallel} at the center of the EH can be derived by integrating the Biot-Savart equation:

$$\delta B_{\parallel}(r=0, z=0) = \frac{e\Phi_0\mu_0n_e}{B_0}g(L_{\parallel}, L_{\perp}), \qquad (4)$$

where $g(L_{\parallel}, L_{\perp}) < 1$, is a dimensionless geometric factor.

Figure 4 presents δB_{\parallel} versus $e\Phi\mu_0 n_e/B_0$ for the 67 EHs measured in the 16 s wave burst period. We do not correct for radial offset ($r \neq 0$), so both δB_{\parallel} and Φ represent lower bounds. δB_{\parallel} and Φ do not have the same behavior as a function of radial offset, so the data exhibit significant scatter. There are, however, two important properties. The values of δB_{\parallel} are nearly equal to but always less than that of $e\Phi\mu_0 n_e/B_0$ consistent with $g(L_{\parallel}, L_{\perp}) < 1$ and, furthermore, δB_{\parallel} increases with increasing Φ . These data, along with the observation that $\delta B_{\parallel} > 0$, support our supposition that δB_{\parallel} results from electron $\delta E \times B_0$ currents. Thus the δB_{\parallel} signal is in consort with the large amplitudes, high speeds, moderate to strong potentials, and elongated shape of the EHs.

Since the δB_{\parallel} exists in all frames, the EHs cannot be entirely electrostatic. If an EH is cylindrically symmetric, then a radial magnetic field must be present, even in the rest frame ($\delta B_r \neq 0$ since $\nabla \cdot \mathbf{B} = 0$). The rest frame is best defined as the frame in which the azimuthal magnetic field vanishes. δB_r is due to J_{ϕ} , so it should be detected by a spacecraft as bipolar signal (the radial magnetic field of a current ring has opposite signs for z > 0 and z < 0). Careful examination of the measured magnetic field signals in Fig. 2 show that they are predominantly unipolar, so $\delta B_r \ll \delta B_{\parallel}$. δB_r is expected to be small if $L_{\parallel} \ge L_{\perp}$. A small δB_r is consistent with the elongated shape.

In conclusion, we have presented observations of the perturbation magnetic field and the first report of δB_{\parallel}

associated electron phase-space holes. These EHs differ from earlier observations in that they have high speeds $(v_{\rm EH} > v_e)$, large parallel sizes $(L_{\parallel} > 10\lambda_D)$, significant center potentials $(e\Phi/k_BT_e \sim 1)$, and elongated shapes $(L_{\parallel} > L_{\perp})$. In particular, these EHs have many characteristics that are similar to those generated by magnetic reconnection in a laboratory experiment [22]. EHs also are known to be generated by double layers [18–20], so observations of EHs are an indicator of nonlinear, kinetic behavior in the active plasma sheet.

This work was supported by data analysis grants from NASA and German DLR for THEMIS and NASA support for the Fast Auroral Snapshot Explorer. The authors wish to thank the entire THEMIS team.

- H. L. Berk, C. E. Nielsen, and K. V. Roberts, Phys. Fluids 13, 980 (1970).
- [2] H. Schamel, Plasma Phys. 14, 905 (1972).
- [3] V. A. Turikov, Phys. Scr. **30**, 73 (1984).
- [4] H. Matsumoto et al., Geophys. Res. Lett. 21, 2915 (1994).
- [5] R. E. Ergun et al., Geophys. Res. Lett. 25, 2041 (1998).
- [6] R.E. Ergun et al., Phys. Rev. Lett. 81, 826 (1998).
- [7] J. R. Franz, P. M. Kintner, and J. S. Pickett, Geophys. Res. Lett. 25, 1277 (1998).
- [8] J. S. Pickett et al., Nonlinear Proc. Geophys. 10, 3 (2003).
- [9] C. Cattell et al., Geophys. Res. Lett. 29, 1065 (2002).
- [10] S.D. Bale et al., Geophys. Res. Lett. 25, 2929 (1998).
- [11] A. Mangeney et al., Ann. Geophys. 17, 307 (1999).
- [12] I. B. Bernstein, J. M. Greene, and M. D. Kruskal, Phys. Rev. 108, 546 (1957).
- [13] L. Muschietti, R.E. Ergun, I. Roth, and C. W. Carlson, Geophys. Res. Lett. 26, 1093 (1999).
- [14] M. V. Goldman, D. L. Newman, and A. Mangeney, Phys. Rev. Lett. 99, 145002 (2007).
- [15] Y. Omura, H. Kojima, and H. Matsumoto, Geophys. Res. Lett. 21, 2923 (1994).
- [16] M. V. Goldman, M. M. Oppenheim, and D. L. Newman, Geophys. Res. Lett. 26, 1821 (1999).
- [17] J.F. Drake *et al.*, Science **299**, 873 (2003).
- [18] R.E. Ergun et al., Phys. Rev. Lett. 87, 045003 (2001).
- [19] L. Andersson et al., Phys. Plasmas 9, 3600 (2002).
- [20] D.L. Newman, M.V. Goldman, and R.E. Ergun, Phys. Plasmas **9**, 2337 (2002).
- [21] C. Cattell et al., J. Geophys. Res. 110, A01 211 (2005).
- [22] W. Fox, M. Porkolab, J. Egedal, N. Katz, and A. Le, Phys. Rev. Lett. **101**, 255003 (2008).
- [23] R.E. Ergun *et al.*, Nonlinear Proc. Geophys. 6, 187 (1999).
- [24] V. Angelopoulos, Space Sci. Rev. 141, 5 (2008).
- [25] J. P. McFadden et al., Space Sci. Rev. 141, 277 (2008).
- [26] J. W. Bonnell et al., Space Sci. Rev. 141, 303 (2008).
- [27] H.U. Auster et al., Space Sci. Rev. 141, 235 (2008).
- [28] A. Roux et al., Space Sci. Rev. 141, 265 (2008).
- [29] W. Baumjohann, G. Paschmann, and H. Lühr, J. Geophys. Res. 95, 3801 (1990).
- [30] J. D. Jackson, *Classical Electrodynamics* (Wiley, New York, 1998), p. 558.